

CONFUSIONE SURFACE

D133010

base number

1.To build a product code in our configurator select the specify button on the base model # product page

2. To build a manual product code on this datasheet choose from the options listed below in blue font and add the suffix to the base model #

GENERAL

CENTERAL
Series: Confusione
Brand: Knikerboker
Division: Design
Mounting Type: Surface
Mounting Location: Wall
Subcategory: Ambient

PHYSICAL	
Shape: Abstract	
Diameter (mm): 750	
Diameter (in): 29 ½	
Height (mm): 750	
Height (in): 29 ½	
Light Distribution: Direct / Indirect	
Fixture Finish: ANA	
Fixture Material: Aluminum	

Light Distribution: Direct / Indirect
Fixture Finish: ANA
Fixture Material: Aluminum
ELECTRICAL
Number of Lamps: 10
Lamp Type: LED
Input Wattage (W): 12
Bulb Included: Bulb Included
Total Output Wattage (W): 10
Max. Wattage Per Lamp (W): 1
Lamp Base: G4
Dimming: 0-10V Dimming / Phase Dimming (120Vac Only)
Driver Included: Yes
Driver Location: Integrated
Driver Type: Constant Voltage - Universal
Driver Class: Class 2
Input Voltage (V): 120 - 277
Output Voltage (V): 12
Upon Request: (Not included - see components) Remote: 0-10Vdc dimming / Phase dimming @120Vac only / (Included) Integral: Non-dimming 277Vac


LED

Color Temperature (°K): 3000	
Max. Delivered Lumen (lm): 800	
CRI: >80 CRI	

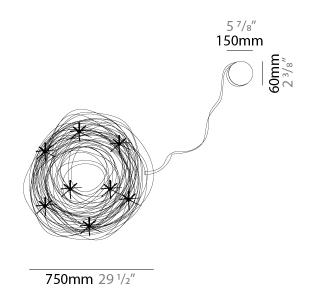
OPTICAL

RATINGS AND CERTIFICATIONS

Certified By: Certified for North American Standards IP rating: IP20







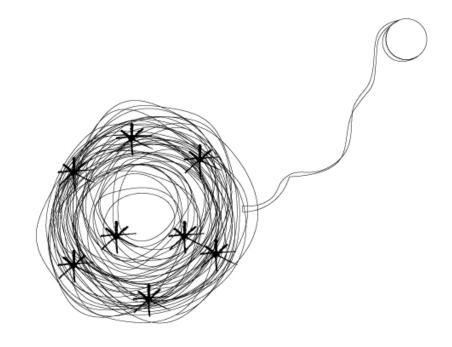




CONFUSIONE SURFACE

D133010

PROJECT	
ТҮРЕ	_
SPECIFIER	_
QUANTITY	_
DATE	





ZANEEN®

CONFUSIONE SURFACE

D133083

base number

1.To build a product code in our configurator select the specify button on the base model # product page

2. To build a manual product code on this datasheet choose from the $\,$ options listed below in blue font and add the suffix to the base model #

GENERAL

GENERAL	
Series: Confusione	
Brand: Knikerboker	
Division: Design	
Mounting Type: Surface	
Mounting Location: Wall	
Subcategory: Ambient	

PHYSICAL

Shape: Curves	
Diameter (mm): 750	
Diameter (in): 29 ½	
Light Distribution: Direct / Indirect	
Fixture Finish: ANA	
Fixture Material: Anodized Aluminum	

ELECTRICAL
Number of Lamps: 10
Lamp Type: LED
Input Wattage (W): 12
Bulb Included: Bulb Included
Total Output Wattage (W): 10
Max. Wattage Per Lamp (W): 1
Lamp Base: G4
Dimming: 0-10V Dimming / Phase Dimming (120Vac Only)
Driver Included: Yes
Driver Location: Integrated
Driver Type: Constant Voltage - Universal
Driver Class: Class 2
Input Voltage (V): 120 - 277
Output Voltage (V): 12
Upon Request: (Not included - see components) Remote: 0-10Vdc dimming / Phase dimming @120Vac only / (Included) Integral: Non-

LED

dimming 277Vac


Color Temperature (°K): 3000				
Max. Delivered Lumen (lm): 800				
CRI: >80 CRI				

OPTICAL

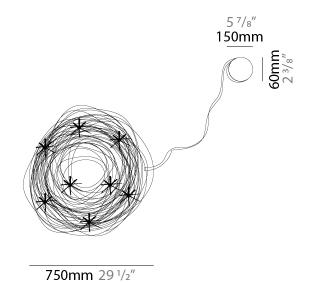
RATINGS AND CERTIFICATIONS

Certified By: Certified for North American Standards

IP rating: IP20












CONFUSIONE SURFACE

D133083

PROJECT
TYPE
SPECIFIER
QUANTITY
DATE







CONFUSIONE

COLOR FINISH CHART

PROJECT	
TYPE	
SPECIFIER	
QUANTITY	
DATE	

Fixture Finish



Digital: Not all screens are calibrated the same, and therefore, colors will appear differently between screens. **Physical:** When texture is involved, there will be variations in color, character and tone within a product series and between product families.





CONFUSIONE

LEGEND

↓ fl	Andrewski historical and the second second				
	loor-mounted	¥	pivotable	⊛	special LED (upon request) RGB, RGBW, tunable, gold+, meat+, art+, fashion+
↗ w	wall and ceiling: recessed and surface mounted	S	rotating	0	warm dim / natural dimming LED
↑ ce	ceiling-mounted and wall-mounted	Œ	illuminate tilted	0	rechargeable battery powered
$\rightarrow w$	wall-mounted	T	color of suspension cable	71400	fixture with natural vivid LED (upon request)
Y 0	omni-directional light distribution		length of suspension cable	CRI	color rendering index
∆ d	direct light distribution		reflector degree selection	(K)	color temperature
d	direct/indirect light distribution	s s	super spot	(X)	lumen (luminous flux)
in in	ndirect light distribution	*	lens	(₹	efficacy (lumens per watt)
a	asymmetric light distribution	8	lens pack	UGR	Unified Glare Rating (UGR) range from 5-40
a	aura light distribution	0	shine ring	€	marine grade (AISI 316 stainless steel)
ℴ ro	ound wall or ceiling cut-out	\odot	integrated shine ring with diffuser	3	walk on
△ so	square wall or ceiling cut-out		free individual colors 01-29	②	drive on
€ th	he supplied jig specifies the cutout dimensions	0	individual colors: 00 (free of charge), 01-25 (extra charge)	OSC	Dark Sky Compliance
O+.→ m	ninimum distance (meters) lamp - object	♦	luminaire part to be colored (F1)	Ġ	Americans with Disabilities Act (less than 4" off the wall located between 27"-84" from floor)
<u></u> re	ecessed depth		luminaire part to be colored (F2)		lamp protected against explosion
<u></u> C€	eiling thickness in mm		luminaire part to be colored (F3)		blown glass using traditional methods by master glass blower
1 C6	eiling thickness selection		luminaire part to be colored (F4)		acoustic material
== (s	dimmable DP (phase), DV (0-10V), DD (dali), DS step-dim)	•	luminaire part to be colored (F5)		protection class I, protection insulation
in co	ncluded or excluded LED driver/transformer/ control gear		color of 3-circuit adaptor		protection class II, protection insulation
ひ se	separately switchable	\odot	indirect diffuser		ETL Certified to UL and CSA Standards
**// se	sensor	0	direct diffuser	։ (Մ) us	UL Certified to UL and CSA Standards
€ re	emote control	0	ball-proof (upon request)	(B)	CSA Certified to UL and CSA Standards
J av	available upon request	9	accessory	\mathbf{Z}	Certified for North American Standards

IP RATING

IP20	protected against ingress of solid bodies greater than 12.5mm (finger)
IP33	protected against ingress of solid bodies greater than 2.5mm protected against sprays of water up to 60 degrees from the vertical (rain)
IP40	protected against ingress of solid bodies greater than 1mm (wire) no protection against the ingress of moisture
IP43	protected against ingress of solid bodies greater than 1mm (wire) protected against sprays of water up to 60 degrees from the vertical (rain)
IP44	protected against ingress of solid bodies greater than 1mm (wire) protected against water splashed from all directions
IP54	protected against limited ingress of dust (wet rooms/covered outdoor areas) protected against water splashed from all directions
IP65	protected against ingress of dust protected against jets of water
IP66	protected against ingress of dust protected against powerful jets of water or heavy seas
IP67	protected against ingress of dust protected against immersion of water between 15cm - 1m for 30 minutes
IP68	protected against ingress of dust protected against immersion of water under pressure for long periods

IK RATING

above the surface)

IK02	protected against 0.2 joules impact (equivalent to 0.25kg mass dropped from 80mm above the surface)
ІКОЗ	protected against 0.35 joules impact (equivalent to 0.25kg mass dropped from 140mm above the surface)
IK04	protected against 0.5 joules impact (equivalent to 0.25kg mass dropped from 200mm above the surface)
IK05	protected against 0.7 joules impact (equivalent to 0.25kg mass dropped from 280mm above the surface)
IK06	protected against 1 joules impact (equivalent to 0.25kg mass dropped from 400mm above the surface)
IK07	protected against 2 joules impact (equivalent to 0.5kg mass dropped from 400mm above the surface)
IK08	protected against 5 joules impact (equivalent to 1.7kg mass dropped from 300mm above the surface)
IK09)	protected against 10 joules impact (equivalent to 5.0kg mass dropped from 200mm above the surface)

protected against 20 joules impact (equivalent to 5.0kg mass dropped from 400mm above the surface)

protected against 0.14 joules impact (equivalent to 0.25kg mass dropped from 56mm